BoxAir Inverter











air to water, compact, inverter













NEW DESIGN

Model	A7W35	Heat loss Qz (kW)	A7W35 60)Hz¹)	A2W35 60	0Hz	A-7W35 8	30Hz	A-15W35	90Hz			g energy e ure operat		Seasonal heat - medium-temp				Circuit b	reaker ²⁾	Compressor, supply voltage	Weight (kg)	Leakage control of refrigerant circuit	STANDARD (µPC) Price EUR	PLUS (pCO5) Price EUR
	Power (kW)		Power (kW)	СОР	Power (kW)	СОР	Power (kW)	СОР	Power (kW)	СОР	Power (kW)	SCOP	ηs %	Class	Power (kW) 3)	SCOP	ηs %	Class	3 phase units	1 phase units	3ph/1ph		EP 517/2014	EXW CZ	EXW CZ
BoxAir 22I	2-7	to 5,5	4,9	4,7	3,6	3,5	3,6	2,8	3,2	2,6	5	4,18	164	A++	4	3,22	126	A++	16A"B"	20A"B"	1x230/1x230 V~	115	no	on request	on request
BoxAir 26I	3-9	to 8,5	8,1	4,8	5,8	3,5	5,5	2,8	5,1	2,5	7,5	4,40	173	A++	7	3,36	132	A++	20A"B"	20A"B"	1x230/1x230 V~	120	no	on request	on request
BoxAir 30I	5-12	to 10	8,65	5,2	6,25	3,8	6,0	2,9	5,3	2,4	8,5	4,49	177	A+++	8	3,45	135	A++	25A"B"	25A"B"	1x230/1x230 V~	155	no	on request	on request
BoxAir 37I	5-17	to 13	11,5	4,7	8,8	3,7	8,7	2,8	8,2	2,3	11	4,48	176	A+++	10	3,50	137	A++	25A"B"	25A"B"	3x400/1x230 V~	165	no	on request	on request
BoxAir 45I	7-22	to 16	15,3	4,7	10,6	3,5	11,1	2,75	9,8	2,2	14	4,30	169	A++	13	3,32	130	A++	32A"B"	32A"B"	3x400/1x230 V~	165	no	on request	on request

¹⁾ Performance data according to ČSN EN 14 511, in accordance with the EHPA requirements for quality mark Q. A7W35 60 Hz - air 7 °C, water 35 °C, compressor frequency 60 Hz

Options

Internet HP control Master

Full Cooling reversing

Terminal pAD temperature compensation

Terminal pADh floor cooling

Expanded control module for PLUS version

Evap. with Corrosion Resistant Coating (single fan)

Evap. with Corrosion Resistant Coating (2 fans)

External unit colour on demand RAL code

Silver colour

RAL 9006

Standard equipment

- ✓ Graphic terminal PGD
- ✓ Variable output Inverter Compressor
- ✓ New low-noise fan
- ✓ Equitherm control system MaR
- ✓ Built-in immersion heater and circulation pump
- ✓ Electronically controlled coolant injection

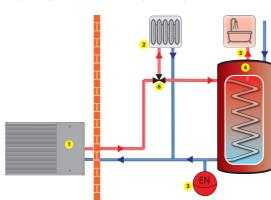
Features

- ▶ Outdoor compact
- ► Use for heating and cooling
- ► The temperature of heating water to 60 °C
- ► Temperatures range from +35 °C to -20 °C
- ► Very easy installation, quiet operation
- ► Control up to 6 heating circuits

Heat pump connected directly to the heating system with 3wv for domestic hot water (dhw) preparation.

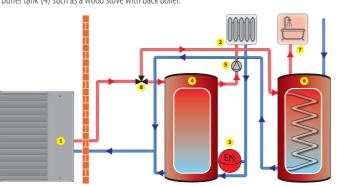
1-heat pump, 2-heating system, 3-expansion vessel, 4-dhw tank with coil, 5-dhw outlet, 6-3way valve

The heat pump (1) is directly connected to heating system. Heating water temperature is controlled according to a weather compensation curve. Production of hot water is a priority over the heating system by switching the 3wv (6) to the dhw tank (4). The heat pump increases the outlet water temperature until the requested dhw temperature is achieved, once achieved the heat pump switches the 3wv back to heating operation. This type of system is ideally suited to underfloor heating systems (ufh) but also systems with radiators with a large volume of heating water utilising our pAD room terminal. This solution limits the possibility of local zone control (independent loop ufh, thermostatic valves on radiators).

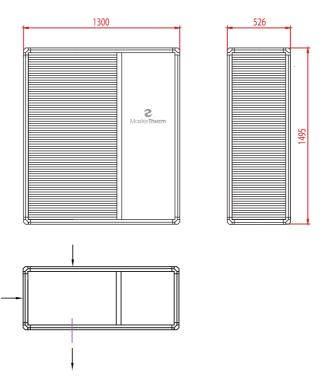


Heat pump connected to a buffer tank and 3wv to the domestic hot water cylinder (dhw) 1-heat pump, 2-heating system, 3-expansion vessel, 4-buffer tank, 5-heating circulator pump, 6-dhw tank with coil, 7-dhw outlet, 8-3way valve

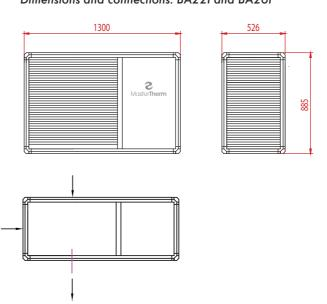
Heat pump (1) connected to the heating system through a buffer tank (4) which has the function of thermal buffer and a low loss header. Heating water temperature is controlled according to a weather compensation curve. The flow to the heating system is controlled by the main heating circulation pump. Production of hot water is a priority over the heating system by switching the 3wv (8) to the dhw tank (6). The heat pump increases the outlet water temperature until the requested dhw temperature is achieved, once achieved the heat pump switches the 3wv back to heating operation. This solution is ideally suited to systems with low heat buffering capacity and systems that require independent room zone control. Additionally, this type of system has the ability to integrate a secondary source of heat into the buffer tank (4) such as a wood stove with back boiler.



Dimensions and connections: BA301 and BA451:



Dimensions and connections: BA22I and BA26I



Heating circuits control	STANDARD (µPC)	PLUS (pCO5)
Intended for	single-circuit heating systems	multi-circuit heating systems
Main heating circuit	Yes	Yes
Secondary heating circuit	No	2 independent including mixing
Room temperature	In 1 zone	In 2 zones
SHW	Yes	Yes
Optional	No	Up to 6 heating circuits





²¹ Recommended value of el. 3x400V fuse, incl. Auxiliary integrated electric boiler. The units 22I, 26I and 30I can also be connected to a 1x230V network with 40A"B"(22I), resp. 50A"B"(26I, 30I).

³⁾ Design power at outdoor temperature -10 ° C according to ČSN EN 14 825.